DOCBC

GLOBAL MARKETS RESEARCH

Indonesia

6 May 2024

Election Boost to 1Q24 Growth Unlikely to Sustain

- GDP growth was solid in 1Q24, rising to 5.1% YoY versus 5.0% in 4Q23 driven by election related spending while investments and export growth slowed.
- We maintain our 2024 GDP growth forecast of 4.8% implying a slowdown in subsequent quarters. The risk to our forecast is skewed modestly to the upside.
- Solid growth in 1Q24 will allow Bank Indonesia (BI) to remain focused on external stability. The need for incremental rate hikes in the near-term, however, may be reduced.

GDP growth improved to 5.1% YoY in 1Q24 versus 5.0% in 4Q23, in line with consensus expectations but higher than our forecast (Consensus: 5.1%; OCBC: 4.7%). The details show that much of the boost came from election related spending; the extent of which we underestimated.

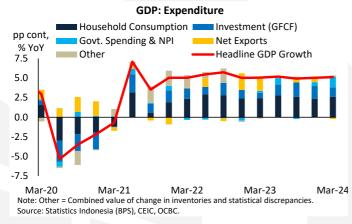
Specifically, government spending jumped by 19.9% YoY in 1Q24 versus 2.8% in 4Q23. This is similar to the spending by non-profit institutions (24.3% YoY versus 18.1% in 4Q23). Household spending improved more modestly to 4.9% YoY (4Q23: 4.5%). By contrast, and in line with our forecasts, investment spending continued to slow to 3.8% YoY in 1Q24 versus 5.0% in 4Q23 for a second consecutive quarter. Domestic demand, as a result, contributed 5.2 percentage points (pp) to headline GDP growth compared to 4.5pp in 4Q23.

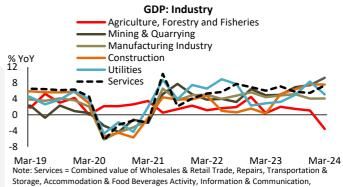
The contribution of net exports turned negative, as we had expected, to -0.2pp in 1Q24 versus 0.4pp in 4Q23. Export growth (goods & services) slowed to 0.5% YoY in 1Q24 versus 1.6% in 4Q23 while import growth picked up to +1.8% versus -0.1% in 4Q23.

Lavanya Venkateswaran Senior ASEAN Economist +65 6530 6875

lavanyavenkateswaran@ocbc.com

Ahmad A Enver **ASEAN Economist** +65 6530 6818 Ahmad.Enver@ocbc.com





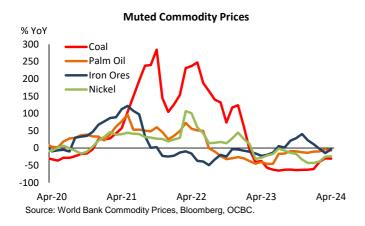
Financial & Insurance Activity, Real Estat, Business Services, Public Admin, Defense & Social Security, Education Services, Human Health & Social Work Activity, Other Services. Source: Statistics Indonesia (BPS), CEIC, OCBC,

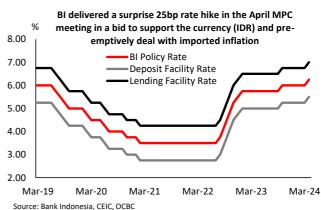
On the supply side, growth was supported by the services (7.4% YoY in 1Q24 versus 5.5% in 4Q23) sector, reflecting improvements in wholesale and retail activities

GLOBAL MARKETS RESEARCH

during the Ramadan and Eid al-Fitr celebrations. Growth in the mining (9.3% YoY versus 7.5% in 4Q23) sector also picked up reflecting the continued push towards value-addition in the resources sector. Growth in the construction (7.6% in 1Q24 versus 7.7% in 4Q23) and manufacturing (4.1% in 4Q23 and 1Q24) sectors were stable compared to 4Q23 while agriculture sector output contracted by 3.5% YoY in 1Q24 after increasing 1.1% in 4Q23.

The solid 1Q24 GDP print suggests some upside risks to our full year 2024 GDP growth forecast of 4.8%. Nonetheless, the strength in 1Q24 may be hard to replicate for the rest of this year. This is mainly because government spending is likely to moderate in the coming quarters since the Presidential elections were completed in one round on 14 February 2024. That said, spending will remain elevated compared to last year ahead of the regional elections scheduled for November 2024.





Furthermore, fading commodity tailwinds and modest global growth prospects will continue to weigh on investment and export growth. These components slowed for a second consecutive quarter in 1Q24. Indeed, the price of key commodity exports – a key factor determining commodities related investments - such as nickel (-33.4% YoY YTD), coal (-44.2%) and palm oil (-7.5%) have dropped significantly year-to-date. Finally, household spending is likely to slow as the impact of one-off cash transfers and festivity related spending eases.

Notwithstanding, the strong 1Q24 GDP print is testament to BI's confidence that growth momentum is resilient. BI raised its policy rate by 25bp at its 24 April meeting to support the currency. While we expect BI to remain focused on external stability in near-term, the recent stability in the USD/IDR rate reduces the need for rate hikes. As such, we maintain our view for BI to remain on hold in the near-term. Should our house view on the US Federal Reserve reducing its policy rate by a cumulative 75bp this year starting from 3Q24 materialise, we expect BI to have room to ease its policy rate by a cumulative 75bp in 4Q24.



GLOBAL MARKETS RESEARCH

% YoY	1Q 2023	2Q 2023	3Q 2023	4Q 2023	1Q 2024
Real GDP	5.0	5.2	4.9	5.0	5.1
Demand Side					
Consumption Expenditure	4.5	5.9	4.0	4.5	6.6
Household	4.5	5.2	5.1	4.5	4.9
Government	3.3	10.5	-3.9	2.8	19.9
Non-Profit Institutions Servings Households	6.2	8.6	6.2	18.1	24.3
Gross Fixed Capital Formation	2.1	4.6	5.8	5.0	3.8
Export of Goods and Services	11.7	-2.9	-3.9	1.6	0.5
Imports of Goods and Services	4.2	-3.2	-6.8	-0.1	1.8
Supply Side					
Agriculture, Forestry and Fisheries	0.4	2.0	1.5	1.1	-3.5
Mining & Quarrying	4.9	5.0	7.0	7.5	9.3
Manufacturing Industry	4.4	4.9	5.2	4.1	4.1
Electricity & Gas Supply	2.7	3.2	5.1	8.7	5.3
Construction	0.3	5.2	6.4	7.7	7.6
Transportation & Storage	15.9	15.3	14.7	10.3	8.7
Wholesale and Retail Trade, Repairs	4.9	5.3	5.1	4.1	4.6
Accommodation & Food Beverages Activity	11.5	9.9	10.9	7.9	9.4
Information & Communication	7.1	8.0	8.5	6.7	8.4
Financial & Insurance Activity	4.5	2.9	5.2	6.6	3.9
Real Estate	0.4	1.0	2.2	2.2	2.5
Business Services	6.4	9.6	9.4	7.6	9.6
Public Administration, Defense & Compulsory Social Security	2.1	8.2	-6.2	1.6	18.9
Education Services	1.0	5.4	-2.1	2.6	7.3
Human Health & Social Work Activity	4.8	8.3	2.9	3.1	11.6
Other Services	8.9	11.9	11.1	10.2	8.9
Source: Statistics Indonesia (BPS), CEIC, OCBC					



GLOBAL MARKETS RESEARCH

Macro Research

Selena Ling Head of Strategy & Research

LingSSSelena@ocbc.com

Herbert Wong Hong Kong & Macau

HerberthtWong@ocbc.com

Jonathan Ng ASEAN Economist

JonathanNg4@ocbc.com

FX/Rates Strategy

Frances Cheung, CFA
Rates Strategist

FrancesCheung@ocbc.com

Credit Research

Andrew Wong Credit Research Analyst

WongVKAM@ocbc.com

Chin Meng Tee, CFACredit Research Analyst

MengTeeChin@ocbc.com

Tommy Xie DongmingHead of Greater China Research

XieD@ocbc.com

Lavanya Venkateswaran Senior ASEAN Economist

LavanyaVenkateswaran@ocbc.com

Ong Shu Yi ESG Analyst

ShuyiOng1@ocbc.com

Christopher Wong FX Strategist

ChristopherWong@ocbc.com

Ezien Hoo, CFACredit Research Analyst

EzienHoo@ocbc.com

Keung Ching (Cindy) Hong Kong & Macau

Cindyckeung@ocbcwh.com

Ahmad A Enver ASEAN Economist

Ahmad.Enver@ocbc.com

Wong Hong Wei, CFA
Credit Research Analyst
WongHongWei@ocbc.com

This publication is solely for information purposes only and may not be published, circulated, reproduced or distributed in whole or in part to any other person without our prior written consent. This publication should not be construed as an offer or solicitation for the subscription, purchase or sale of the securities/instruments mentioned herein. Any forecast on the economy, stock market, bond market and economic trends of the markets provided is not necessarily indicative of the future or likely performance of the securities/instruments. Whilst the information contained herein has been compiled from sources believed to be reliable and we have taken all reasonable care to ensure that the information contained in this publication is not untrue or misleading at the time of publication, we cannot guarantee and we make no representation as to its accuracy or completeness, and you should not act on it without first independently verifying its contents. The securities/instruments mentioned in this publication may not be suitable for investment by all investors. Any opinion or estimate contained in this report is subject to change without notice. We have not given any consideration to and we have not made any investigation of the investment objectives, financial situation or particular needs of the recipient or any class of persons, and accordingly, no warranty whatsoever is given and no liability whatsoever is accepted for any loss arising whether directly or indirectly as a result of the recipient or any class of persons acting on such information or opinion or estimate. This publication may cover a wide range of topics ad is not intended to be a comprehensive study or to provide any recommendation or advice on personal investing or financial planning. Accordingly, they should not be relied on or treated as a substitute for specific advice concerning individual situations. Please seek advice from a financial adviser regarding the suitability of any investment product taking into account your specific investment objectives, financial situation or particular needs before you make a commitment to purchase the investment product. OCBC Bank, its related companies, their respective directors and/or employees (collectively "Related Persons") may or might have in the future interests in the investment products or the issuers mentioned herein. Such interests include effecting transactions in such investment products, and providing broking, investment banking and other financial services to such issuers. OCBC Bank and its Related Persons may also be related to, and receive fees from, providers of such investment products. This report is intended for your sole use and information. By accepting this report, you agree that you shall not share, communicate, distribute, deliver a copy of or otherwise disclose in any way all or any part of this report or any information contained herein (such report, part thereof and information, "Relevant Materials") to any person or entity (including, without limitation, any overseas office, affiliate, parent entity, subsidiary entity or related entity) (any such person or entity, a "Relevant Entity") in breach of any law, rule, regulation, guidance or similar. In particular, you agree not to share, communicate, distribute, deliver or otherwise disclose any Relevant Materials to any Relevant Entity that is subject to the Markets in Financial Instruments Directive (2014/65/EU) ("MiFID") and the EU's Markets in Financial Instruments Regulation (600/2014) ("MiFIR") (together referred to as "MiFID II"), or any part thereof, as implemented in any jurisdiction. No member of the OCBC Group shall be liable or responsible for the compliance by you or any Relevant Entity with any law, rule, regulation, guidance or similar (including, without limitation, MiFID II, as implemented in any jurisdiction).

Co.Reg.no.: 193200032W